

English Español

The Exploris School

School Website: f (http://www.exploris.org/)

Grade Level: K-8 Charter: Yes

401 Hillsborough St., Raleigh, NC 27603

919-715-3690

Go to the Analytics Site to

(https://ncreportcards.ondemand.sas.com/landing.html)

Compare to Other Schools

The data for **Wake County Schools** has been added to the comparison charts below because **The Exploris School** is located in that county.

2017-18 Overall Performance

View Performance by School or District Subgroup

B 2017-18
GRADE

83

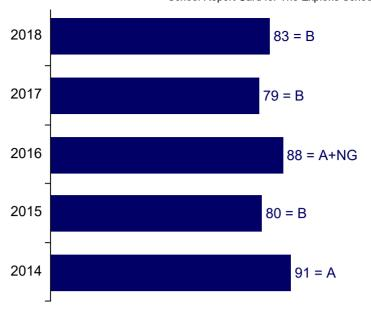
PERFORMANCE GRADE SCORE



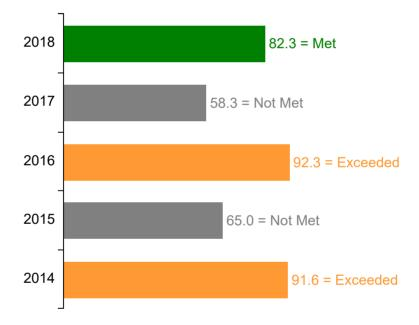
Growth	Growth	
Range	Status	
85.0-100.0	Exceeded	
70.0-84.9	Met	
50.0-69.9	Not Met	

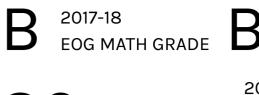
<u>Performance Grade Score History</u>

-



<u>Academic Growth History</u>





2017-18 **EOG READING GRADE**

EOG MATH GRADE SCORE 83 **Growth Exceeded**

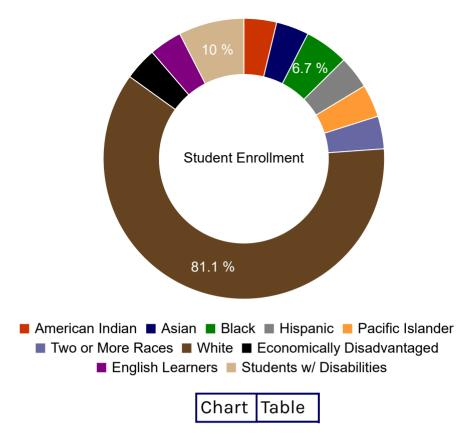
EOG READING GRADE SCORE



Note - To protect student privacy, some data values for small groups will be suppressed as "> 95%" or "< 5%" in the charts or tables below. For counts less than 10, no data will be displayed.

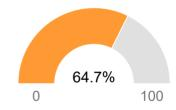
2017-18 Student Characteristics & Participation

The Exploris School



This section describes some key measures about the students at this school.

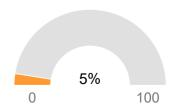
Incoming Student Readiness **6**



64.7% of the students entering 6th Grade across the school are proficient.

48% of the students entering 6th Grade across the state are proficient.

Percentage Economically Disadvantaged



5% of Students across the school are economically disadvantaged. 44.3% of Students across the state are economically disadvantaged.

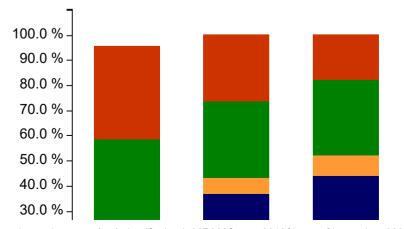
2017-18 Student Performance

Student Performance	Student Performance
by School/District	by Subgroup

This section describes student performance in various test subject areas. Student test performance is reported as one of five achievement levels **3**. Levels 1 and 2 are below grade level. Level 3 is grade level proficient. Levels 4 and 5 indicate students are on track for career and college readiness.

Proficiency in Subject Areas

Math Performance



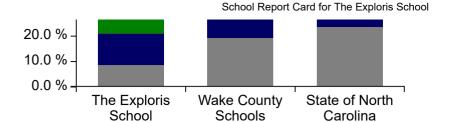
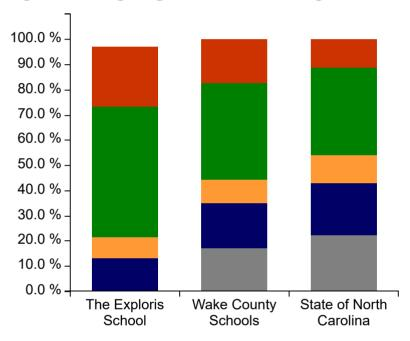




Chart Table

English Language Arts/ Reading Performance



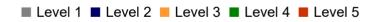
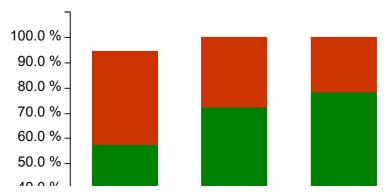
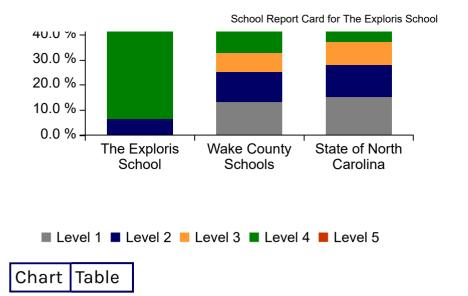


Chart Table

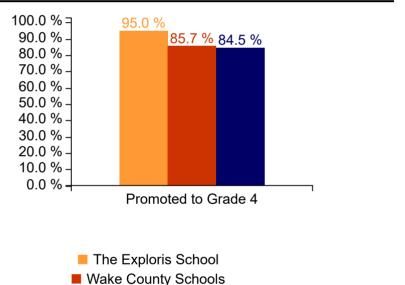
Science Performance





Other Measures

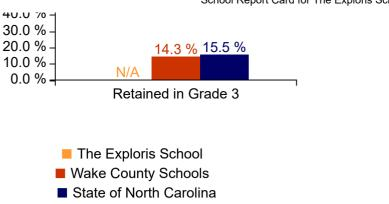
Read to Achieve - Promoted to Grade 4



Read to Achieve - Retained in Grade 3

100.0 % =	ı
90.0 % -	
80.0 % -	
70.0 % –	
60.0 % -	
50.0 % -	
10 O 0/	ı

■ State of North Carolina



Test Participation

Percentage of students participating in state mandated standardized testing.

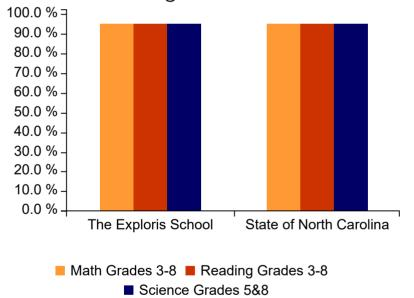


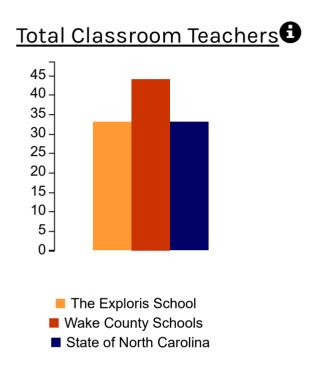
Chart Table

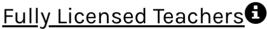
Students with Disabilities Alternate Test Participation

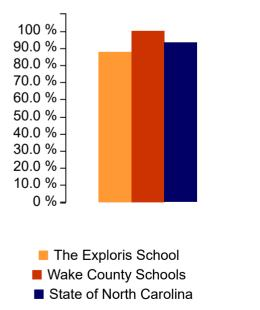
The percent of tested students is expected to be below 1% at the state level. Most schools have so few students that this information may be masked to protect student privacy.

2017-18 Teachers and Qualifications

This section provides information on teachers and their qualifications.





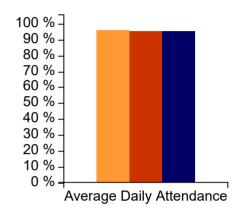


2017-18 School Environment

View EnvironmentView Environmentby School/Districtby Subgroup

This section provides information on the school environment and facilities

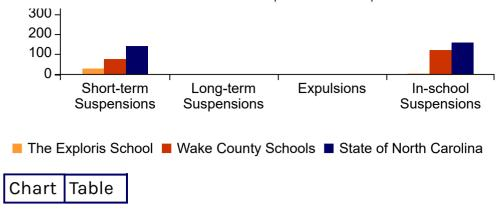
Student Attendance



The Exploris SchoolWake County SchoolsState of North Carolina

Suspension and Expulsion Rates (per 1000 students)

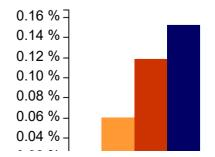
1,000 = 900 - 800 - 700 - 600 - 500 - 400 -

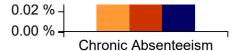


Acts of Crime, Bullying, Law Enforcement Referrals, and Arrests (per 1000 Students)

	Criminal Acts	Bullying and Harrassment	Referral to Law Enforcement Arrests
The Exploris School	4.76	14.29	0.00 0.00
Wake County Schools	5.44	7.27	0.28 0.00
State of North Carolina	6.41	11.82	2.53 0.07

Chronic Absenteeism 6



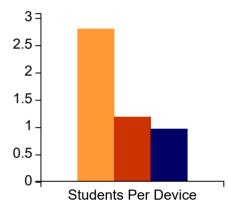


■ The Exploris School■ Wake County Schools

■ State of North Carolina

Chart Table

Students Per Device



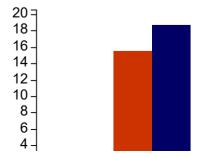
■ The Exploris School

■ Wake County Schools

■ State of North Carolina

Chart Table

Book Titles Per Student

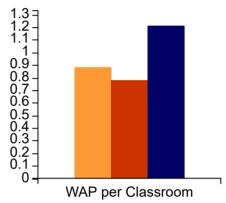




- The Exploris School
- Wake County Schools
- State of North Carolina

Chart Table

Wireless Access Points per Classroom



- The Exploris School
- Wake County Schools
- State of North Carolina

Chart Table

Arts Education •

The following arts education programs are offered at The Exploris School.

		Theatre	Visual
Dance	Music	Arts	Arts

		Theatre	Visual
Dance	Music	Arts	Arts

O Strategic Planning 2017-18

This section provides information on The Exploris School's strategic planning, goals and progress.

O Progress Goals **6**

This school has progress goals for Math Grades 3-8, and Reading Grades 3-8 in the following student groups - ALL, Students w/ Disabilities, and White.

Click the following link

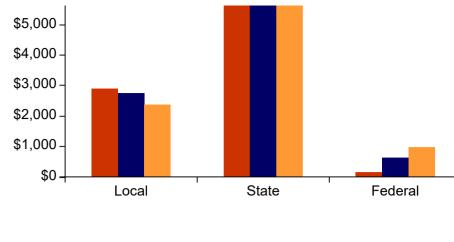
(http://accrpt.ncpublicschools.org/essa_ltg/ltg.html) to see the progress of student groups at this school (note you will need to select this school again).

Financial Data 2017-18

This section provides information on the school funding and expenditures. For more details see the NC Financial Transparency site here

(https://gdacreporting.ondemand.sas.com/srcfinance/school?school=92B000&year=2018)

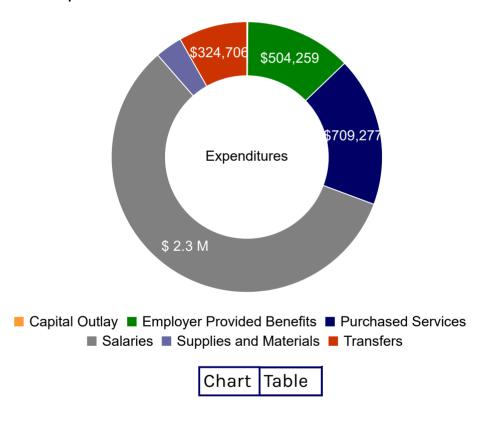
Per Pupil Source of Funding



■ The Exploris School
■ Wake County Schools
■ State of North Carolina

Use of Funds

The Exploris School **6**



Wake County Schools 🔁



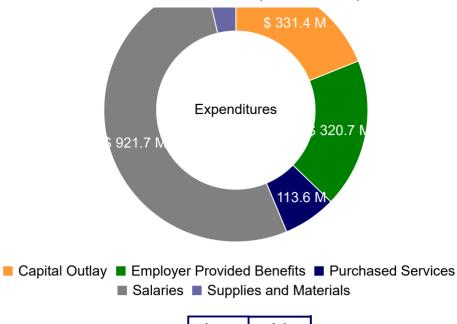


Chart Table

North Carolina

